

# **PRODUCT DATASHEET** L 18 W/830

# LUMILUX T8 | Tubular fluorescent lamps 26 mm, with G13 bases



# **AREAS OF APPLICATION**

- Public buildings
- Office lighting
- Industry
- Shops
- Supermarkets and department stores
- Street lighting
- Outdoor applications only in suitable luminaires

#### **PRODUCT BENEFITS**

- Proven lamp technology
- Good economy thanks to high efficiency
- Available in many different light colors (2,700...8,000 K) for various applications

#### **PRODUCT FEATURES**

- Very good lumen maintenance: 90 % throughout the service lifetime of the lamp
- Good color rendering group: 1B (R<sub>a</sub>: 80...89)
- Dimmable
- Top-quality three-band phosphor: LUMILUX



# **TECHNICAL DATA**

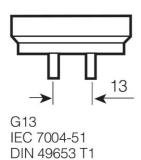
# Electrical data

Nominal voltage	220 V
Nominal wattage	18.00 W
Rated lamp efficacy (HF data 25 °C) Under clarification by authority and standardization body	
Rated wattage	18.00 W

# Photometrical data

Rated lamp efficacy (standard condition)	75 lm/W
Color rendering index Ra	>80
Luminous flux at 25 °C	1350 lm
Light color	830
Rated color temperature	3000 К
Nominal luminous flux	1350 lm
Rated LLMF at 2,000 h	0.96
Rated LLMF at 4,000 h	0.94
Rated LLMF at 6,000 h	0.93
Rated LLMF at 8,000 h	0.91
Rated LLMF at 12,000 h	0.91
Rated LLMF at 16,000 h	0.90
Rated LLMF at 20,000 h	0.89

# Dimensions & weight



Tube diameter	26 mm
Length	600.0 mm
Length with base excl. base pins/connection	590.00 mm
Diameter	26.0 mm
Maximum diameter	26.0 mm

# Temperatures & operating conditions

Rated ambient temp.w.max.luminous flux	25.0 °C
•	

#### Lifespan

Service life	18000 h <sup>1)</sup>
Lifespan	20000 h <sup>1)</sup>
Rated lamp survival factor at 2,000 h	0.99
Rated lamp survival factor at 4,000 h	0.99
Rated lamp survival factor at 6,000 h	0.99
Rated lamp survival factor at 8,000 h	0.99
Rated lamp survival factor at 12,000 h	0.99
Rated lamp survival factor at 16,000 h	0.90
Rated lamp survival factor at 20,000 h	0.50
Operation mode LLMF/LSF	HF

 $^{1)}$  With preheat ECG

#### Additional product data

Base (standard designation)	G13	
Mercury content	4.5 mg	
Show WEEE picto	Yes	

# Capabilities

Dimmable	Yes
Suitable for indoor	Yes

#### Certificates & standards


Energy efficiency class	A
Energy consumption	22 kWh/1000h

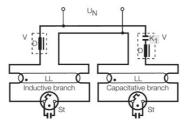
# SYSTEM GUARANTEE

OSRAM System+ Guarantee in combination with OSRAM ECGs

# SAFETY ADVICE

In case of lamp breakage: www.ledvance.com/brokenlamp





#### Others graphics

Circuit diagram

#### LOGISTICAL DATA

Product code	Product description	Packaging unit (Pieces/Unit)	Dimensions (length x width x height)	Volume	Gross weight
4050300470405	L 18 W/830	Shipping carton box 30	562 mm x 270 mm x 206 mm	31.26 dm <sup>3</sup>	2941.00 g

The mentioned product code describes the smallest quantity unit which can be ordered. One shipping unit can contain one or more single products. When placing an order, for the quantity please enter single or multiples of a shipping unit.

#### **REFERENCES / LINKS**

For more information on the system guarantee and the terms and conditions of the guarantee visit

www.ledvance.com/system-guarantee

#### DISCLAIMER

Subject to change without notice. Errors and omission excepted. Always make sure to use the most recent release.