

# PRODUCT DATASHEET PPRO PAR 16 35 36° 4.9 W/4000K GU10 DIM

# PARATHOM PRO PAR16 | Dimmable LED reflector lamps PAR16 with retrofit pin base



#### **AREAS OF APPLICATION**

- Shops
- Hospitality
- Museums, art galleries
- Residential interiors
- As a downlight for marking walkways, doors, stairs, etc.
- Spotlighting for accents
- Display cabinets and shop windows
- Spotlighting heat-sensitive objects such as food, plants, etc.

#### **PRODUCT BENEFITS**

- Short payback period thanks to low energy consumption and maintenance costs
- Premium light quality thanks to high color rendering index and narrow binning
- Easy replacement of halogen lamps due to compact full glass design and single optic

#### **PRODUCT FEATURES**

- Professional LED alternative to high voltage halogen lamps
- Very high color rendering (R<sub>a</sub>: 90)
- Very high color consistency:  $\leq$  3 SDCM
- Dimmable (with many common dimmers, see also www.ledvance.com/dim)
- Made in Germany (versions up to 35 W)
- Mercury-free lamps



### **TECHNICAL DATA**

#### Electrical data

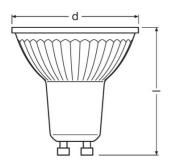
Rated wattage	4.90 W
Nominal wattage	4.90 W
Nominal voltage	220240 V
Claimed equiv. conventional lamp power	35 W
Operating frequency	5060 Hz
Power factor λ	> 0.70

#### Photometrical data

Nominal luminous flux	230 lm
Rated luminous flux	230 lm
Rated color temperature	4000 К
Lumen main.fact.at end of nom.life time	0.70
Light color (designation)	Cool White
Color temperature	4000 К
Luminous flux	230 lm
Color rendering index Ra	97
Standard deviation of color matching	≤3 sdcm
Color rendering index Ra	97
Nominal useful luminous flux 90°	230 lm
Rated useful luminous flux 90°	230 lm
Rated peak intensity	690 cd

Beam angle	36 °
Warm-up time (60 %)	< 0.50 s
Starting time	< 0.5 s
Nominal beam angle	36 °
Rated beam angle (half peak value)	36.00 °

#### Dimensions & weight



Overall length	55.0 mm
Diameter	51.0 mm
Outer bulb	PAR51
Length	55.0 mm
Maximum diameter	51.0 mm

#### Temperatures & operating conditions

Maximum temperature at tc test point75 °C
---

#### Lifespan

Nominal lamp life time	40000 h
Rated lamp life time	40000 h
Number of switching cycles	100000

#### Additional product data

Base (standard designation)	GU10		
Mercury content	0.0 mg		
Mercury-free	Yes		
Show WEEE picto	Yes		
Product remark	All technical parameters apply to the entire lamp/Due to the complex production process for light-emitting diodes, the typical values shown for the technical LED parameters are purely statistical values that do not necessarily match the actual technical parameters of each individual product, which can vary from the typical value		

#### Capabilities

Dimmable	Yes
Certificates & standards	
Energy efficiency class	A

#### PRODUCT DATASHEET

#### Energy consumption

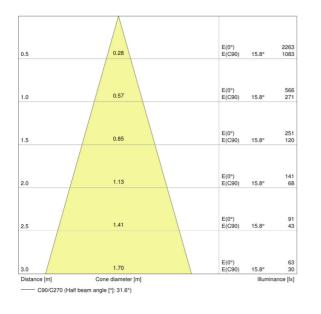
5 kWh/1000h

## Country-specific categorizations

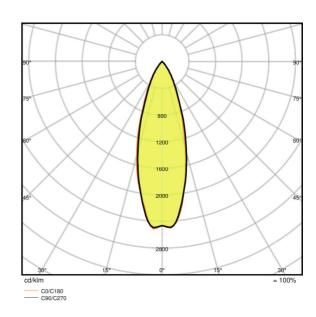
Order reference

LPPAR16D3536 4,

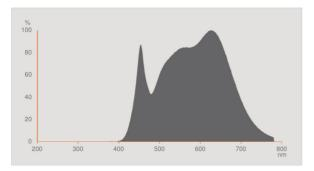
# Light Distribution



LDC typ cone



# LDC typ polar



Spectral power distribution

#### LOGISTICAL DATA

Product code	Packaging unit (Pieces/Unit)	Dimensions (length x width x height)	Gross weight	Volume
4058075095168	Folding carton box 1	49 mm x 49 mm x 62 mm	55.00 g	0.15 dm³
4058075095175	Shipping carton box 10	257 mm x 110 mm x 70 mm	598.00 g	1.98 dm³

The mentioned product code describes the smallest quantity unit which can be ordered. One shipping unit can contain one or more single products. When placing an order, for the quantity please enter single or multiples of a shipping unit.

#### **REFERENCES / LINKS**

For dimming conformity see

www.ledvance.com/dim

For further products and actual information concerning LED lamps see

www.ledvance.com/ledlamps

For Guarantee see

www.ledvance.com/guarantee

#### DISCLAIMER

Subject to change without notice. Errors and omission excepted. Always make sure to use the most recent release.