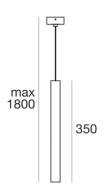


Pendant Luminaires | 220-240 V | arrayLED 2,5 W 250 mA | CRI 80 **64787N50**



Technical data	
Type	Surface
Installation position	Ceiling
Installation environment	Indoor
Light Source	LED
Optics	Flood
Light emission direction	downward
Power	2.5 W
Source lumens	351 lm
Frequency	50 - 60 Hz
CCT / Tone	4000 K
Colour rendering index	80 Ra
AC / DC	DC
Safety class	2
IP .	IP40
Glow wire test	850°
Direct mounting on normally flammable surfaces	Yes
CE	Yes
ETL	No
Fire Rated (BS 476 PT21 compliant)	No
Operating temperature	-20°C / +50°C
Driver included	Driver
Induction	No
Emergency mode	No
Motion sensor	No
Directional	No
Tilting	No
Walk-over	No
Drive-over	No
Cable included	Yes
Cable length	1,8 m
Resin potting	No
Type of light emission	Single emission
Net weight	0.62 Kg
Electrostatic discharge protection	4 KV
Surge protection	0,5 KV
Optics technology	Set-back low glare optics





Ø 32 ()

Finishing casi	ng	
Material	Iron	
Colour	black RAL 9005 - gold	
Finishing diffu	iser	
Material	PMMA	
Colour	transparent	

Finishing base	
Material	Iron
Colour	embossed white RAL 9003

Cables Electrification+suspension		
Max cable length	1800 mm	
Cable connector	No	



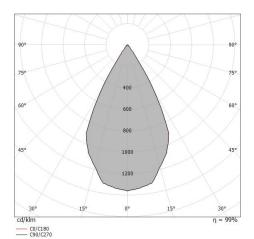
Pendant Luminaires | 220-240 V | arrayLED 2,5 W 250 mA | CRI 80 **64787N50**

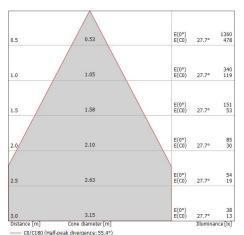
Single emission pendant luminaires for indoor application. The natural white LED light source with a flood light distribution is composed of 1 arrayled LEDs with CCT of 4000 K and a CRI 80; the source luminous flux is 351 lm, with a 175.5 lm/W nominal luminous efficacy.

The device body is made of iron and features a black ral 9005 finish The device body and features a gold finish; the diffuser is made of pmma. The ingress protection degree is IP40; the total weight is of 0.62 kg.

The total absorbed power is 2,5 W. The power supply cable is included and features.

The device features protection class II and can be ceiling-mounted.





Illuminotechnical Features	
Light Output Ratio (LOR)	71 %
Source lumens	351 lm
Delivered lumens	250 lm
Consumption	3.5 W
Luminaire efficacy	71 lm/W
Colour temperature	4000 K
Standard Deviation of Colour Matching	2 Step MacAdam
Colour rendering index	80 Ra
Gamut Area Index	70 GAI
Colour Rendering Index	14 R9
IES TM-30 Rf	82
IES TM-30 Rg	94
Black Body Locus	On
LED Life / Failure Ratio	
L70 B10 C0 296940h (at Tj 65 °C Ta 25 °C)	

UGR	
X=4H Y=8H	S=0.25H
Reflection factor	70/50/20
UGR transversal	< 19
UGR axial	< 19

OPTICAL		
Light distribution simmetry	Symmetrical	
C0/C180 optics	55°	