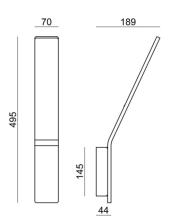
220-240 V | topLED 21 W | CRI 90 7137



Technical data	
Installation position	Wall lights
Installation environment	Indoor
Light Source	LED
Optics	General Lighting
Light emission direction	upward
Power	21 W
Luminous flux (source)	2505 lm
Frequency	50 - 60 Hz
CCT / Tonalità	3000 K
Colour rendering index	90 Ra
AC / DC	AC
Safety class	1
IP	IP40
Glow wire test	850°
Direct mounting on normally flammable surfaces	Yes
CE	Yes
ETL	No
Driver included	Yes
Induzione	No
Emergency mode	No
Motion sensor	No
Directional	No
Tilting	No
Walk-over	No
Drive-over	No
Cable included	No
Resin potting	No

Finishing casing				
Material	Aluminium			
Colour	black RAL 9005			
Processing	Coating			
Finishing diffus	er			
Motorial	DC			

Material	PC		
Colour	opaline		

الج الج

Lama_W

220-240 V | topLED 21 W | CRI 90 7137

Single emission wall lights for indoor application. The warm white LED light source with a general lighting light distribution is composed of 72 topled LEDs with CCT of 3000 K and a CRI 90; the source luminous flux is 2505 lm, with a 119.3 lm/W nominal luminous efficacy and an operating lifetime (L80) of 80000 hours.

The device body is made of aluminium and features a black ral 9005 finish, processed by means of coating; the diffuser is made of PC. The ingress protection degree is IP40; the total weight is of 1.275 kg. The power supply driver is included in the delivery.

The total absorbed power is 21 W.

The device features protection class I and can be wall lights-mounted.

160

240

320

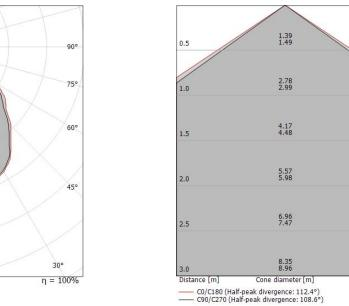
400

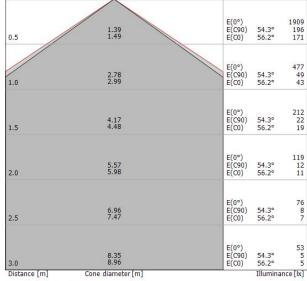
0°

15°

15°

Illuminotechnical Features	
Light Output Ratio (LOR)	55 %
Luminous flux (source)	2505 lm
Luminaire luminous flux	1383 lm
Consumption	21 W
Luminaire efficacy	65 lm/W
Colour temperature	3000 K
Standard Deviation of Colour Matching	3 Step MacAdam
Colour rendering index	90 Ra
Life / Failure ratio	L80C0B20
UGR	
X=4H Y=8H	S=0.25H
Reflection factor	70/50/20
UGR transversal	< 25
UGR axial	< 22
OPTICAL	
Light distribution simmetry	Symmetrical 2
Ottica C0/C180	112°
Ottica C90/C270	109°





linealight.com

909

75

60°

45°

30°

_____ C0/C180 _____ C90/C270

cd/klm