

# **PRODUCT DATASHEET**DULUX T/E PLUS 26 W/840

OSRAM DULUX T/E PLUS | CFLni, 3 tubes, with 4-pin base for ECG operation



#### **AREAS OF APPLICATION**

- Offices, public buildings
- Shops
- Supermarkets and department stores
- Hotels, restaurants
- Industrial lighting

#### **PRODUCT BENEFITS**

- Extremly economical
- Good quality of light
- Excellent luminous flux
- Long service life
- Improved maintenance
- OSRAM System+ Guarantee in combination with OSRAM QUICKTRONIC ECG

#### **PRODUCT FEATURES**

- Average life: 20,000 h (with QUICKTRONIC)
- Color rendering index R<sub>a</sub>: 80...89
- Dimmable (3...100 %)
- Short and compact pin-base lamp with triple-turn tubes
- Single-ended four-pin plug-in GX24q base with shortened base casing



# **TECHNICAL DATA**

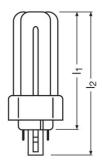
# Electrical data

| Nominal wattage                     | 26.00 W   |  |  |  |  |
|-------------------------------------|---|--|--|--|--|
| Rated lamp efficacy (HF data 25 °C) | Under clarification by authority and standardization body |  |  |  |  |
| Rated wattage                       | 26.50 W   |  |  |  |  |

#### Photometrical data

| Nominal luminous flux     | 1800 lm            |  |  |  |  |  |
|---------------------------|--------------------|--|--|--|--|--|
| Light color (designation) | LUMILUX Cool White |  |  |  |  |  |
| Luminous flux at          | 1800 lm            |  |  |  |  |  |
| Rated luminous flux       | 1800 lm            |  |  |  |  |  |
| Rated color temperature   | 4000 K             |  |  |  |  |  |
| Color rendering index Ra  | 8089               |  |  |  |  |  |
| Rated LLMF at 2,000 h     | 0.90               |  |  |  |  |  |
| Rated LLMF at 4,000 h     | 0.84               |  |  |  |  |  |
| Rated LLMF at 6,000 h     | 0.83               |  |  |  |  |  |
| Rated LLMF at 8,000 h     | 0.81               |  |  |  |  |  |
| Rated LLMF at 12,000 h    | 0.79               |  |  |  |  |  |
| Rated LLMF at 16,000 h    | 0.78               |  |  |  |  |  |
| Rated LLMF at 20,000 h    | 0.77               |  |  |  |  |  |

# Dimensions & weight







| Diameter                                    | 12.0 mm   |
|---|-----------|
| Overall length                              | 130.0 mm  |
| Length                                      | 132.0 mm  |
| Length acc. to IEC standard                 | 130 mm    |
| Length with base excl. base pins/connection | 116.00 mm |
| Outer bulb                                  | T12X3     |
| Maximum diameter                            | 12.0 mm   |

# Lifespan

| Nominal lamp life time                 | 20000 h               |
|--|-----------------------|
| Rated lamp life time                   | 20000 h               |
| Service life                           | 13000 h <sup>1)</sup> |
| Rated lamp survival factor at 2,000 h  | 0.99                  |
| Rated lamp survival factor at 4,000 h  | 0.99                  |
| Rated lamp survival factor at 6,000 h  | 0.99                  |
| Rated lamp survival factor at 8,000 h  | 0.99                  |
| Rated lamp survival factor at 12,000 h | 0.95                  |
| Rated lamp survival factor at 16,000 h | 0.81                  |
| Rated lamp survival factor at 20,000 h | 0.50                  |
| Operation mode LLMF/LSF                | HF                    |
| Lifespan                               | 20000 h <sup>1)</sup> |

 $<sup>^{1)}</sup>$  With preheat ECG

# Additional product data

| Base (standard designation) | GX24q-3                |  |  |  |
|-----------------------------|------------------------|--|--|--|
| Mercury content             | 1.7 mg                 |  |  |  |
| Product remark              | For ECG operation only |  |  |  |

# Capabilities

| Dimmable | Yes |
|----------|-----|
|          |     |

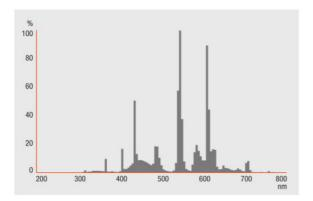
# Certificates & standards

| Energy efficiency class | A            |  |  |  |
|-------------------------|--------------|--|--|--|
| Energy consumption      | 30 kWh/1000h |  |  |  |

# Country specific categorizations

| ILCOS | FSMH-26/840-/P/-GX24q-3 |
|-------|-------------------------|
|-------|-------------------------|

# **Light Distribution**



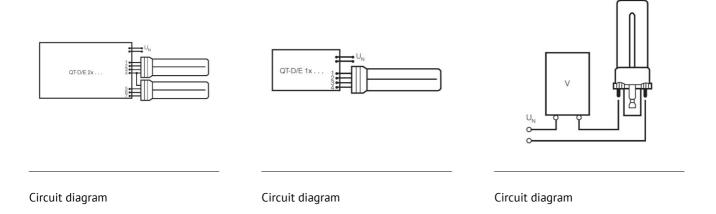
Spectral power distribution

# **EQUIPMENT / ACCESSORIES**

- Suitable for operation on electronic control gear

#### **SAFETY ADVICE**

In case of lamp breakage: www.ledvance.com/brokenlamp



**LOGISTICAL DATA** 

| Product code  | Product description        | Packaging unit<br>(Pieces/Unit) | Dimensions (length x width x height) | Volume               | Gross weight |  |
|---------------|----------------------------|---------------------------------|--------------------------------------|----------------------|--------------|--|
| 4050300342283 | DULUX T/E PLUS 26<br>W/840 | Shipping carton box 10          | 260 mm x 159 mm x<br>116 mm          | 4.80 dm <sup>3</sup> | 853.00 g     |  |

The mentioned product code describes the smallest quantity unit which can be ordered. One shipping unit can contain one or more single products. When placing an order, for the quantity please enter single or multiples of a shipping unit.

#### **DISCLAIMER**

Subject to change without notice. Errors and omission excepted. Always make sure to use the most recent release.

DULUX T/E PLUS 26 W/840 PRODUCT DATASHEET

# OSRAM DULUX T/E PLUS | CFLni, 3 tubes, with 4-pin base for ECG operation

| Product name            | Product name ECG         | EAN           | Nominal<br>current | Nominal wattage + Power loss | Luminous<br>flux at | Number of<br>lighting<br>outlets | EEI – Energy Label |
|-------------------------|--------------------------|---------------|--------------------|------------------------------|---------------------|----------------------------------|--------------------|
| DULUX T/E PLUS 26 W/840 | QT-ECO 1x26/220-240 S    | 4008321065971 | 0.18 A             | 23.50 W                      | 1600 lm             | 1                                | A2 BAT             |
|                         | QTi DALI-T/E 1x18-57 DIM | 4008321060808 | 0.13 A             | 29.00 W                      | 1800 lm             | 1                                |                    |
|                         | QTi DALI-T/E 2x18-42 DIM | 4008321060822 | 0.25 A             | 56.00 W                      | 1800 lm             | 2                                |                    |
|                         | QTi-T/E 1x18-57 DIM      | 4008321060860 | 0.13 A             | 29.00 W                      | 1800 lm             | 1                                |                    |
|                         | QTi-T/E 2x18-42 DIM      | 4008321060846 | 0.25 A             | 56.00 W                      | 1800 lm             | 2                                |                    |
|                         | QT-M 2x26-42/220-240 S   | 4008321110022 | 0.23 A             | 54.00 W                      | 1800 lm             | 2                                |                    |
|                         | QTP-M 1x26-42            | 4008321329134 | 0.12 A             | 27.00 W                      | 1750 lm             | 1                                |                    |
|                         | QTP-M 2x26-32            | 4008321329158 | 0.24 A             | 53.00 W                      | 1750 lm             | 2                                |                    |
|                         | QTP-T/E 1x26-42, (2x26)  | 4008321537089 | 0.13 A             | 28.00 W                      | 1750 lm             | 1                                |                    |
|                         | QTP-T/E (1x26-42), 2x26  | 4008321537089 | 0.24 A             | 54.00 W                      | 1750 lm             | 2                                |                    |