

# **PRODUCT DATASHEET**DULUX S/E 9 W/840

OSRAM DULUX S/E | Short CFLni, with 4-pin base for ECG operation



#### **AREAS OF APPLICATION**

- Offices, public buildings
- Shops
- Supermarkets and department stores
- Hotels, restaurants

#### **PRODUCT BENEFITS**

- Extremly economical
- Good quality of light
- Improved maintenance
- Low power consumption (7 W, 9 W, 11 W)
- Long service life
- Extremely low profile

#### **PRODUCT FEATURES**

- Average life: 20,000 h (with QUICKTRONIC)
- Color rendering index R<sub>a</sub>: 80...89
- Dimmable (3...100 %)
- Short and compact pin-base lamps with single-turn tubes
- Single-ended four-pin plug-in 2G7 base
- Operates on battery, solar and AC power with suitable electronic control gear



## **TECHNICAL DATA**

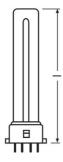
## Electrical data

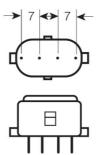
Nominal wattage	9.00 W			
Rated lamp efficacy (HF data 25 °C)	Under clarification by authority and standardization body			
Rated wattage	8.70 W			

#### Photometrical data

Nominal luminous flux 600 lm					
Light color (designation)	LUMILUX Cool White				
Luminous flux at	600 lm				
Rated luminous flux	600 lm				
Rated color temperature	4000 K				
Color rendering index Ra	8089				
Rated LLMF at 2,000 h	0.90				
Rated LLMF at 4,000 h	0.86				
Rated LLMF at 6,000 h	0.84				
Rated LLMF at 8,000 h	0.81				
Rated LLMF at 12,000 h	0.79				
Rated LLMF at 16,000 h	0.78				
Rated LLMF at 20,000 h	0.76				

## Dimensions & weight





Overall length	142.0 mm
Length	144.0 mm
Length acc. to IEC standard	145 mm
Length with base excl. base pins/connection	144.00 mm
Outer bulb	T12
Maximum diameter	12.0 mm

## Lifespan

Nominal lamp life time	20000 h
Rated lamp life time	20000 h
Service life	13000 h <sup>1)</sup>
Rated lamp survival factor at 2,000 h	0.99
Rated lamp survival factor at 4,000 h	0.99
Rated lamp survival factor at 6,000 h	0.99
Rated lamp survival factor at 8,000 h	0.99
Rated lamp survival factor at 12,000 h	0.95
Rated lamp survival factor at 16,000 h	0.81
Rated lamp survival factor at 20,000 h	0.50
Operation mode LLMF/LSF	HF
Lifespan	20000 h <sup>1)</sup>

 $<sup>^{1)}</sup>$  With preheat ECG

## Additional product data

Base (standard designation)	267		
Mercury content	1.3 mg		
Product remark	For ECG operation only		

## Capabilities

Dimmable	Yes

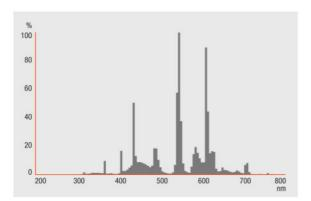
#### Certificates & standards

Energy efficiency class	A
Energy consumption	10 kWh/1000h

## Country specific categorizations

ILCOS	FSDH-9/840-/P/-2G7
-------	--------------------

## **Light Distribution**




Spectral power distribution

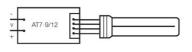
## **EQUIPMENT / ACCESSORIES**

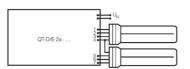
- Suitable for operation on electronic control gear

## **SAFETY ADVICE**

In case of lamp breakage: www.ledvance.com/brokenlamp



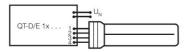




Others graphics

Circuit diagram

Circuit diagram



Circuit diagram

#### **LOGISTICAL DATA**

Product code	Product description	Packaging unit (Pieces/Unit)	Dimensions (length x width x height)	Volume	Gross weight
4050300020174	DULUX S/E 9 W/840	Shipping carton box 10	143 mm x 136 mm x 105 mm	2.04 dm <sup>3</sup>	378.00 g

The mentioned product code describes the smallest quantity unit which can be ordered. One shipping unit can contain one or more single products. When placing an order, for the quantity please enter single or multiples of a shipping unit.

#### **DISCLAIMER**

Subject to change without notice. Errors and omission excepted. Always make sure to use the most recent release.

DULUX S/E 9 W/840

## OSRAM DULUX S/E | Short CFLni, with 4-pin base for ECG operation

Product name	Product name ECG	EAN	Nominal current	Nominal wattage + Power loss	Luminous flux at	Number of lighting outlets	EEI – Energy Label
DULUX S/E 9 W/840	QT-ECO 1x4-16/220-240 L	4050300660370	0.07 A	10.00 W	600 lm	1	A3
	QT-ECO 1x4-16/220-240 S	4050300638584	0.07 A	10.00 W	600 lm	1	A3
	QT-ECO 2x5-11/220-240 S	4050300821504	0.13 A	18.00 W	550 lm	2	A2 BAT
	QTP-D/E 1x10-13	4008321181572	0.05 A	9.50 W	600 lm	1	
	QTP-D/E 2x10-13	4008321181596	0.09 A	18.00 W	600 lm	2	