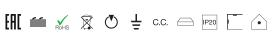

Tara_R



Ceiling Lights | 220-240 V | topLED 44 W 1050 mA CRI 80 **8340**







64

Technical data		
Туре	Surface	
Installation position	Wall lights - Ceiling	
Installation environment	Indoor	
Light Source	LED	
Optics	General Lighting	
Light emission direction	downward	
Power	44 W	
Source lumens	4900 lm	
Frequency	60 - 50 Hz	
CCT / Tone	3000 K	
Colour rendering index	80 Ra	
AC / DC	AC	
Safety class	1	
IP	IP20	
Glow wire test	850°	
Direct mounting on normally flammable surfaces	Yes	
CE	Yes	
ETL	No	
Fire Rated (BS 476 PT21 compliant)	No	
Driver included	Driver	
Induction	No	
Emergency mode	No	
Motion sensor	No	
Directional	No	
Tilting	No	
Walk-over	No	
Drive-over	No	
Cable included	No	
Resin potting	No	
Type of light emission	Single emission	
Net weight	3.2 Kg	
Electrostatic discharge protection	No	
Surge protection	No	

Finishing casin	g .
Material	Aluminium
Colour	embossed white RAL 9003
Processing	Coating
Finishing diffus	ser
Material	PC
Colour	opaline



Ceiling Lights | 220-240 V | topLED 44 W 1050 mA | CRI 80 **8340**

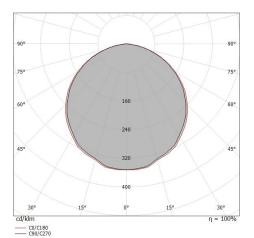
Single emission ceiling lights for indoor application. The warm white LED light source with a general lighting light distribution is composed of 1 topled LEDs with CCT of 3000 K and a CRI 80; the source luminous flux is 4900 lm, with a 111.4 lm/W nominal luminous efficacy.

The device body is made of aluminium and features a embossed white ral 9003 finish, processed by means of coating; the diffuser is made of PC. The ingress protection degree is IP20; the total weight is of 3.2 kg.

The total absorbed power is 44 W.

The device features protection class I and can be wall lights or ceilingmounted.

Compliant with the EN 60598-1 standard and its specific provisions.



Distance [m]	Cone diameter [m] f-peak divergence: 114.0°)		Illumina	nce [lx]
3.0	8.93 9.24	E(0°) E(C90) E(C0)	56.1° 57.0°	138 12 11
2.5	7.44 7.70	E(0°) E(C90) E(C0)	56.1° 57.0°	198 17 16
2.0	5.95 6.16	E(0°) E(C90)	56.1° 57.0°	310 27 25
1.5	4.46 4.62	E(0°) E(C90) E(C0)	56.1° 57.0°	551 48 45
1.0	2.98 3.08	E(0°) E(0°)	56.1° 57.0°	1240 108 101
0.5	1.49 1.54	E(C90) E(C90)	56.1° 57.0°	4961 432 403

Illuminotechnical Features	
Light Output Ratio (LOR)	71 %
Source lumens	4900 lm
Delivered lumens	3525 lm
Consumption	50 W
Luminaire efficacy	70 lm/W
Colour temperature	3000 K
Standard Deviation of Colour Matching	3 Step MacAdam
Colour rendering index	80 Ra
LED Life / Failure Ratio	
L70 B20 C0 72.5h	

UGR	
X=4H Y=8H	S=0.25H
Reflection factor	70/50/20
UGR transversal	< 22
UGR axial	< 22

OPTICAL	
Light distribution simmetry	Symmetrical
C0/C180 optics	112°